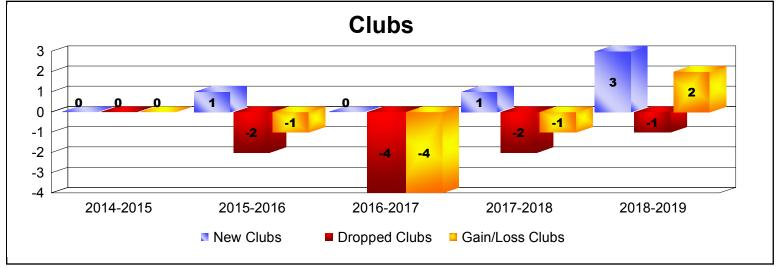
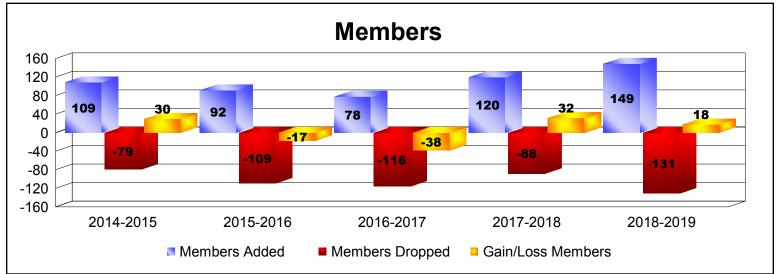
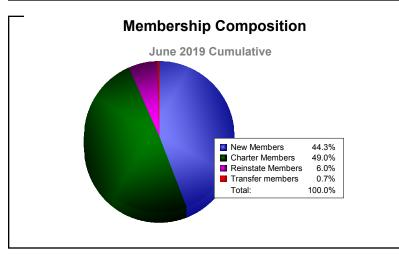
District 119

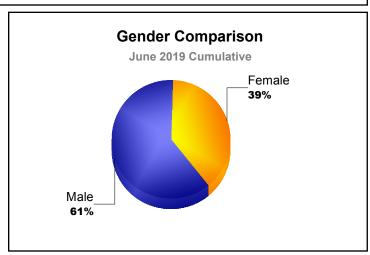
As of June 2019 Cumulative

Year	New Clubs	Dropped Clubs	Gain/ Loss Clubs	New Members	Charter Members	Reinstate Members	Transfer Members	Total Member Added	Total Members Dropped	Gain/ Loss Members
2014-2015	0	0	0	101	2	0	6	109	-79	30
2015-2016	1	-2	-1	59	25	6	2	92	-109	-17
2016-2017	0	-4	-4	60	2	14	2	78	-116	-38
2017-2018	1	-2	-1	92	25	3	0	120	-88	32
2018-2019	3	-1	2	66	73	9	1	149	-131	18
Average	1	-2	-1	76	25	6	2	110	-105	5









MBR0065 Page 1 of 1 10/3/2019 3:12:02PM